

measure. analyze. innovate.

Quartz High-Pressure Sensor

Type 601A, 601H

Quartz pressure sensor for measuring dynamic and quasi-static pressures up to 1 000 bar at temperatures up to 200 $^{\circ}$ C. Very small dimensions.

- Very small dimensions
- Temperatures up to 200 °C
- High natural frequency

Description

The measured pressure acts through the diaphragm on the quartz crystal measuring element, which transforms the pressure p (bar) into an electrostatic charge Q (pC = pico-Coulomb).

The stainless steel diaphragm is welded flush and hermetically to the stainless steel sensor body. The quartz elements are mounted in a highly sensitive arrangement (transversal effect), which is welded hermetically to the body.

The connector is welded to the body, but its Teflon® insulator is not absolutely tight.

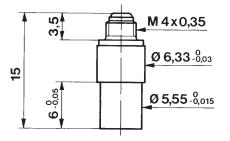
Application

The miniature quartz pressure sensors Type 601... are especially suited for dynamic pressure measurements on objects offering little mounting space.

If mounting space and max. measured frequency allows for, the sensor Type 701A should be selected because of its five times higher sensitivity.

Typical Applications

Pressure measurements on compressors, pneumatic and hydraulic installations (except injection pumps). Measurements of explosion and blast pressures (601H).





Technical Data

Туре		601A	601H
Range	bar	0 250	0 1 000
Calibrated partial ranges	bar	0 25	0 100
	bar	0 2,5	0 10
Overload	bar	500	1 200
Sensitivity	pC/bar	≈–16	
Natural frequency	kHz	≈150	
Linearity	%FSO	≤±0,5	
Acceleration sensitivity	bar/g	<0,001	
Operation temperature	°C	-196 200	
range			
Temperature coefficient	%/K	<10 ⁻⁴	
of sensitivity			
Insulation resistance	Ω	≥10 ¹³	
at 20 °C			
Shock resistance	g	10 000	
Capacity	pF	5	
Weight	g	1,7	
Connector, Teflon® insulator		M4x0,35	

- 1 N (Newton) = 1 kg \cdot m \cdot s⁻² = 0,1019... kp = 0,2248... lbf;
- 1 kgf = 9,80665 N; 1 inch = 25,4 mm; 1 kg = 2,2046...lb;
- 1 N·m = 0,73756...lbft

Teflon® is a registered trademark of DuPont.

Page 1/2



measure. analyze. innovate.

Mounting

The sensor can be mounted directly into the measuring object or the adapter by means of a mounting nut (Fig. 1) or a connecting nipple (Fig. 2).

When mounted with a connecting nipple, the latter is preassembled with the sensor to a mounting unit. The junction between nipple and sensor can be sealed with "Loctite".

See also datasheets for:

Tools	1300_000-068
Adapter	6501_000-070
Connecting nipples	6401_000-069
Cables	1601B_000-352

Mounting Examples

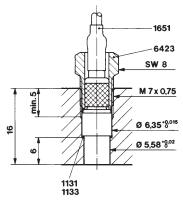


Fig. 1: Mounting with mounting nut

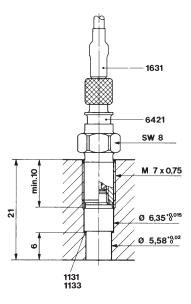


Fig. 2: Mounting with connecting nipple

Included Accessories

• None

Optional Accessories	Type/Art. No
Copper seal	1131
Nickel seal	1131A
• Teflon [®] seal	1133
 Key WS8 for connecting nipple 6421 	1301
Step drill	1331
 Extraction tool KIAG 10-32 and M4 	1311
 Mounting nut WS8 	6423
 connecting nipple M4/KIAG 10-32 	6421
 Connecting nipple M4/BNC 	6401
 Connecting nipple M4/TNC 	6411
 Connecting nipple air cooled 	6461
M4/KIAG 10-32	
 Heat-shrink tubing for connector 	1021
 Mounting adapter M10x1 	6503
 Mounting adapter M14x1,25 	6501
 Mounting adapter conical 	6505
 Mounting adapter M3 	6507
 Cooling adapter M14x1,25 	6509
 Cooling adapter conical 	6515sp

Ordering Key

,		Type 601
Sensor		
Type 601A	Α	
Type 601H	Н	

@1995 ... 2010, Kistler Group, Eulachstrasse 22, 8408 Winterthur, Switzerland Tel. +41 52 224 11 11, Fax +41 52 224 14 14, info@kistler.com, www.kistler.com

Kistler is a registered trademark of Kistler Holding AG.

Page 2/2

This information corresponds to the current state of knowledge. Kistler reserves the right to make technical changes. Liability for consequential damage resulting from the use of Kistler products is excluded.