

measure. analyze. innovate.

CDS-GPS

100 Hz GPS Logger

The CDS-GPS is an easy-to-use, lightweight data logger for various vehicle dynamics testing applications.

- Easy connection to Kistler sensors by identical housing style
- High measurement frequency: GPS 100 Hz/Logger 500 Hz
- High protection class: IP67
- Pre-defined driving maneuvers for longitudinal vehicle tests
- · Power supply for external devices at the CAN connector
- Easy data transfer by exchangeable CF card, USB flash drive or LAN/USB connection

Description

Newly developed CDS-GPS logger with a built-in 100 Hz GPS receiver, user display, and pre-defined driving maneuvers for longitudinal vehicle tests. Used as GPS sensor, all sensor signals are put out via CAN bus.

The CDS-GPS logger system primarily delivers the following measured variables: Absolute speed, distance travelled, position (latitude, longitude), time, height, status information (number of satellites, signal quality etc.). Further measurement values can be calculated, e.g. acceleration, triggered distance, etc. An optionally available printer can be used to provide table prints after the measurement.

Being an in-house development, the new CDS-GPS system provides full compatibility to the established product range. Coupled with further, adequate sensors (e.g. wheel force transducers and sensors for measuring sideslip angle, height, rotation rate, acceleration, pressure, etc.) the CDS-GPS may also be used for extended vehicle testing in the field of transversal dynamics.

Application

High-precision, slip-free measurement of distance, longitudinal speed and acceleration for vehicle dynamics testing, e.g. ISO 70028 brake path measurement with straightforward ABS braking, ISO 14512 braking on one-sided slippery track surface when driving straight-ahead.

The compatible design and high protection class of IP67 make the CDS-GPS system optimally suited for motorcycle applications too.

Type CGPSLA



Technical Data

Performance Specifications

•		
Speed range	km/h	0,1 1 600
Resolution	km/h	0,036
Measurement accuracy	km/h	0,1
Measurement frequency		
GPS	Hz	100
Logger	Hz	500
Latency logger		internally
		compensated
Absolute positioning		
Accuracy		3 m 95 % CEP
Update rate	Hz	100
Resolution	mm	1,8
Heading		
Accuracy ¹⁾	0	0,1
Resolution	0	0,01
Distance		
Accuracy ²⁾	%	0,05
Update rate	Hz	100
Resolution	cm	1
Height accuracy	m (RMS)	<2

¹⁾ valid for velocity >30 km/h

Page 1/2

^{2) &}lt;50 cm per km

32E-MATL: SZSS200163.com

measure. analyze. innovate.

Technical Data (Continuation)

Interfaces

CAN (2 independent lines) 3)			2.0B
			2.02
Baud rate	from	kBd	5
	to	MBd	1
USB (Full Speed), Host/Client			1.1
Printer			yes
Ethernet/LAN			yes
Display interface (CAN) for			
connecting display units			yes
Light barrier/brake switch			yes
Port for additional modules			yes
CF-Slot			yes

Storage

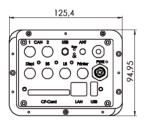
CF memory card, max.	GB	8

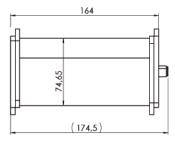
System Specifications

Power supply	V	10 28
Power consumption	W	<15
Temperature range		_
Operation	°C	–20 50
Storage	°C	-20 7 0
Protection standard		IP67
Dimensions (LxWxH – without cable)	mm	180x125x95
Weight	grams	<600
Shock	g	50 half sine
	ms	6
Vibration	g	10
	Hz	10 150

³⁾ the CAN connectors can power external devices. The power lines of the Power Input are directly connected to the CAN connectors. A resettable fuse allows a maximum current of 1,5 A

Dimensions





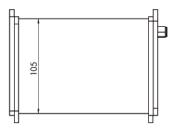


Fig. 1: Dimensions CDS-GPS logger

Included Accessories	Type/Art. No.
GPS logger	KCD17391
• DAC display/poptrol unit	VCD10000

 DAS display/control unit 	KCD10090
 Power cable 4 pin banana, I = 2 m 	KCD10398
• Signal cable display/control unit, I = 2 m	KCD16943
 Connection cable CAN, I = 2 m 	KCD16944
 Connection cable CAN, I = 0,4 m 	KCD16946
 Connection cable CAN, I = 2 m open end 	KCD16993
 Connection cable USB, I = 2 m 	KCD13947
 Compact flash card, 8 GB 	KCD17145

Suction holder ø90 mm with ball joint KCD16908
 Hexagon spacer bolt M6x7 KCD11666
 Multimedia CD KCD11343

GPS antenna KCD17423 Antenna cable KCD17454

Transport case, complete

Optional Accessories • Printer • Light barrier including mount • Brake switch red, cable I = 3 m Type/Art. No. KCD17000 KCD17472 KCD17468

Brake switch green, cable I = 3 m
 KCD17400

KCD17400

KCD17471

Ordering Code

Multi card reader

• CDS-GPS System Type CGPSLA

Page 2/2

KCD15414

KCD17426