Advanced information



FPS2851ULC4 - Urea Quality Sensor



Product performances
Real-time urea quality sensing:

- Urea concentration
- Urea temperature
- Detection of unauthorized fluids

In development:

Identification of unauthorized fluids

Fully integrated sensor and processing electronics provide a solid state sensor for in line or in tank urea quality monitoring

Factory calibrated in compliance with DIN70070 / ISO 22241 standards.

Digital output as per J1939, CAN2.0B standard or CAN2.0A featuring high-resolution parameter readings





DESCRIPTION

Current performance

The FPS2851ULC4 is a sensor that directly and simultaneously measures all the critical parameters of aqueous urea solution. Relying on patented tuning fork technology, the measurements of urea concentration, temperature enable users to determine if the quality of the employed reducing fluid will enable Selective Catalytic Reduction systems to achieve optimal performance. In-line or in-tank real-time multi-parametric urea analysis allows high performance algorithms to provide direct feedback to urea feed control systems or ECMs to optimize emission control for NOx reduction. The FPS2851ULC4 is an important tool for meeting regulated OBD compliance to confirm urea presence and concentration, security signal communication. A universal digital CAN J1939 compliant protocol provides easy to connect interface to main control systems (i.e., ECM, SCR feed control, OBD bus). A simple 4 pin connector allows cost effective mounting options.

The multiparametric sensor will rely on its simultaneous measurement of a fluids viscosity, density and dielectric constant to detect unauthorized fluids such as diesel fuel, salt water, coolant, windshield fluid, sugar water or water.

In development performance: identification of unauthorized fluids

Based on simultaneous measurement of fluids properties, the function of identification of unauthorized fluids such as diesel fuel, salt water, coolant, windshield fluid, sugar water or water is now in development.

FEATURES

APPLICATIONS

Proprietary corrosion and contaminant resistant coating for wetted parts

Diesel Engines

High reliability and long term stability

Passenger Vehicles

Optimized for OEM specifications

Buses & Trucks

Urea resistant DIN7070/ ISO22241 material

Commercial On and Off Highway Vehicles

Tank or line mounting



FPS2851ULC4 - Urea Quality Sensor

PERFORMANCE SPECS

MAXIMUM RATINGS

Ratings	Symbol	Value	Unit
Supply Voltage (Peak)	V _{cc}	60	V _{dc}
Ambient Operating Temperature (electronics)*	T _e	-40 to +125	°C
Ambient Operating Temperature (fluid)**	T _f	-40 to +125	°C
Ambient Operating Pressure (fluid)	P _f	<10	bar
Storage Temperature	T _{stg}	-50 to +125	°C
Input Current @12 Vdc (in rush)	I _{pk}	< 200	mA
Vibration (Peak)		10	Grms

Peak conditions: less than 10% of the operating time.

METROLOGICAL CHARACTERISTICS

Measurement Ranges	Symbol	Min	Тур	Max	Unit
Urea concentration	%urea	5	32.5	62.5	% mass
Urea concentration accuracy		-3	+/-1	+3	% mass
DEF Fluid Temperature *	T	-11		40	°C
Other Fluid Temperature **	T	-40		125	°C
Temperature Accuracy	T		+/-1		°C
Response time	t		40		s

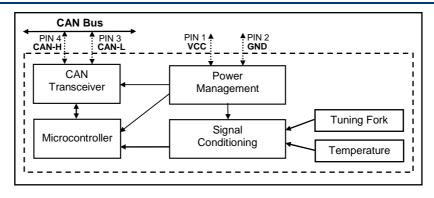
 $^{^{\}star}$ Adblue / DEF fluids classically freeze at temperature inferior to -11°C and quickly degrades at temperatures superior to 40°C

ELECTRICAL CHARACTERISCTICS

(@Vcc=12 V_{dc}, ambient temperature)

Electrical Characteristics	Symbol	Min	Тур	Max	Unit
Supply Voltage	V_{Batt}	9	12 (24)	36	Vdc
Supply Current (steady state)	I _{avg}		40(30)	100	mA

BLOCK DIAGRAM



^{*} Ambient Operating Temperature: Service temperature range at which the sensor and its electronics can operate securely.

^{**} Adblue / DEF fluids classically freeze at temperature inferior to -11°C and quickly degrades at temperatures superior to 40°C

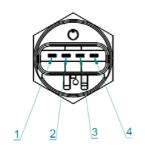
^{**} Temperature sensor is capable within the -40 to 125°C range with a 1°C accuracy



FPS2851ULC4 - Urea Quality Sensor

CONNECTING & MECHANICAL PACKAGING

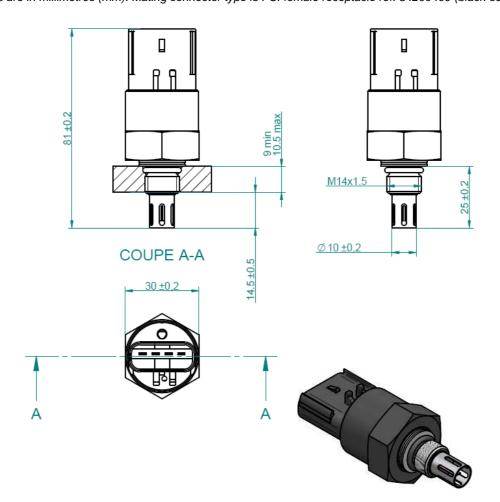
PINOUT ASSIGNMENT



No	Function
1	VCC – Voltage Supply
2	GND – Ground
3	CAN_L
4	CAN_H

MECHANICAL CHARACTERISTICS: FPS2851ULC4 PACKAGE

All dimensions are in millimetres (mm). Mating connector type is FCI female receptacle ref. 54200409 (black-sealed).





FPS2851ULC4 - Urea Quality Sensor

TRANSMISSION DATA

FPS2851ULC4 UREA QUALITY SENSOR J1939 STANDARD SPN AND STANDARD PGN

PGN 64923 is related to catalyst reagent properties.

Catalyst Reagent Temperature: SPN 3515	Min	Тур	Max	
Limits (°C)	-40		210	
Limits (DATA)	0x00		0xFA	
Resolution (°C per bit)		1		
Byte position		1		
Update rate (s)		1		
Catalyst Reagent Concentration : SPN3516	Min	Тур	Max	
Limits (%)	0		62.5	
Limits (DATA)	0x00		0xFA	
Resolution (% per bit)		0.25		
Byte position		2		
Update rate (s)		1		
Catalyst Reagent Type : SPN3521	This parameter	indicates what reage	nt is in the tank	
0000	urea			
1101	Not able to determine catalyst reagent type			
1110	Error detected with urea reagent type detection			
1111	Not available			
In development				
0001	water			
0010	Diesel fuel			
0011	Proper fluid			

In development: Failure status and diagnostic of the sensor are defined by SPN 3519 and 3520.

SPN 3519	Catalyst reagent temperature Preliminary FMI		
Used to identify the applicable J1939-73 FMI that applies to the most significant failure of the catalyst temperature sensor			
SPN 3520	Catalyst reagent properties Preliminary FMI		
	ne applicable J1939-73 FMI that applies to the most significant failure of the catalyst reagent. This may be used for indicating failures of the catalyst reagent concentration or catalyst		



FPS2851ULC4 – Urea Quality Sensor

RESISTANCE TO PHYSICAL AND CHEMICAL STRESSES

FPS2851ULC4 contains circuits to protect its inputs and outputs against Electrostatic discharges (ESD) up to \pm 15kV (air discharge)

FPS2851ULC4 is protected against EMC interferences (SAE J1114)

FPS2851ULC4 is protected against reverse polarity

FPS2851ULC4 is cross wire protected

FPS2851ULC4 sensor is qualified for operation in harsh operating conditions and protected from corrosion and contamination by urea, fuel, water, soaps and acids.

NOTE: This FPS2851ULC4 – Urea Quality Sensor and its use may be covered by one or more patents, including US Patents 6,957,565; 6,873,916; 6,494,079; 6,336,353; 7,043,969 and other pending US and worldwide patents.

ORDERING INFORMATION

The information in this sheet has been carefully reviewed and is believed to be accurate; however, no responsibility is assumed for inaccuracies. Furthermore, this information does not convey to the purchaser of semiconductor devices any license under the patent rights to the manufacturer. MEAS France reserves the right to make changes without further notice to any product herein. MEAS France makes no warranty, representation of guarantee regarding the suitability of its product for any particular purpose, nor does MEAS France assume any liability arising out of the application or use of any product or circuit and specifically disclaims any and all liability, including without limitation consequential or incidental damages. « Typical » parameters can and do vary in different applications. All operating parameters, including « Typical » must be validated for each customer applications by customer's technical experts. MEAS France does not convey any license under its patent rights nor the rights of others. MEAS France products are not designed, intended, or authorized for use as components in systems intended for surgical implant into the body, or other application intended to support or sustain life, or for any application in which the failure of the MEAS France product could create a situation where personal injury or death may occur. Should buyer purchase or use MEAS France products for any such unintended or unauthorized application. Buyer shall indemnify and hold MEAS France and its officers, employees, subsidiaries, affiliates and distributors harmless against all claims, costs, damages and expenses, and reasonable attorney fees enriched. The part of the MEAS France was negligent regarding the design or manufacture of the part. MEAS France is a registered trade mark of MEAS France.